## micro-gloss

### New!

# The new intelligence in gloss measurement

The micro-gloss has been the unsurpassed industry standard in gloss measurement for many years. It is the only glossmeter combining the highest accuracy, ease-of-use and multiple functionality - essential for today's testing requirements. In addition, the smart-chart software is the ideal tool for smart communication with professional documentation and efficient data analysis.

### Brilliant color display: easy to read - easy to use

Ergonomics and easy handling were the main focus for the design. The micro-gloss is not too large and not too small - it feels just right in your hand. The scroll wheel operation and new color display with an easy-to-navigate menu make gloss measurement easier than ever before.

### Auto diagnosis: Standard OK - Calibration OK

Accurate readings require reliable calibration. The gloss meter and calibration holder make a perfect couple - the calibration standard is always protected in the holder of the micro-gloss.

The intelligent auto diagnosis of the gloss meter is a unique feature which guarantees long-term calibration stability and tells you when to calibrate. It even checks whether the standard is clean. Operator friendly. Safe.







Auto	Autodiagnosis				
20° 60° 85°	OK OK OK				

#### Gloss of paint or metal from matte to mirror gloss

With the micro-gloss gloss meter you can measure any material - paints, plastics or brightened metals. Its expanded range measures from very matte to mirror like reflection of up to 2000 gloss units, automatically and without additional calibration. Always reliable results – according to international standards.

17

### **Smart functions for any task**

Different tasks require different tools. The easy to turn scroll wheel of the glossmeter quickly shows you all needed functions - even without a PC:

The **Basic mode** is your tool to quickly check the gloss of a few samples.

The Statistic mode not only shows the average, but all statistical data needed to judge whether the measured difference is significant or how uniform the surface gloss is on your sample. You define what you want to see: mean, standard deviation, range, min/max, ...

The Difference mode allows you to define a reference with Pass/ Fail limits and will compare all of the following measurements to the selected reference. The Pass/ Fail indication is colorfully shown on the high resolution display - ideal for production control.

The **Continuous mode** is the most efficient way to guickly check the uniformity of a large sample surface. You define the measurement interval and are now ready to continuously measure the gloss by sliding the micro-gloss over the surface. When finished, the average with min - max range are displayed.

### **Technical Performance: Unsurpassed in the industry**

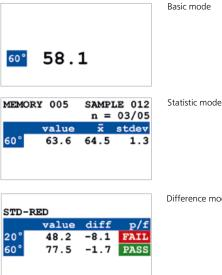
No matter how harsh your production conditions are or how tight your limits may be, accuracy and reliability of the micro-gloss are proven by thousands of users to guarantee always the highest quality.

The long-term stable LED light source of the glossmeter provides not only highly repeatable results for many years, but also will never burn out. A 10 year warranty on the lamp life is guaranteed.

Due to advanced temperature control, the micro-gloss assures the highest stability of the gloss readings - if you are in the lab or move to a "hot spot" on the line.

Our patented calibration procedure during the production of the glossmeters enables an excellent inter-instrument agreement. No matter how far your customer may be away, if he is one of the thousands of micro-gloss users, he will read the same values as you.

		inter-instr	ument Agr	eement		
0		Medium Gio	es Standard	68.7 GU		
5						_
435	-	-	-	Winds.	-	m i
0 0	50	100	150	200	250	30



		n =	15/99
	x	min	max
20° 60°	48.9	46.3	50.4
60°	79.5	75.1	81.3







00			Tempe	rature St.	ability		
99 98	•	+	+	85'	+	+	-
97 96 95	•	•	•	60'	•	•	•
94 93 92 91	•	•	•	20'	+	•	•
90	1010	2010	30°C	4010	36°C	20°C	10°C

Difference mode


Continuous mode

## micro-TRI-gloss

### See changes under the right angle

#### High – medium – low gloss: What is your application?

The micro-TRI-gloss combines 20°, 60°, 85° in one glossmeter - as handy as the one angle unit. Having three geometries in one unit allows you to be in compliance with international standards and to quickly recognize quality variations.




All selected angles measure at the same location and the results are displayed instantly - including Statistics, Difference, or Pass/Fail.

The different gloss of these two samples is more clearly shown in the 20° readings.

	value	diff	p/f
20°	48.2	-8.1	FAIL
60°	77.5	-1.7	PASS

C BYK

In order to obtain differences clearly, over the whole range from matte to high gloss, three measurement geometries were specified in international glossmeter standards. Each geometry is optimized for a specific gloss range.



## micro-TRI-gloss $\mu$

### Gloss and Film Thickness in one Instrument

An efficient coatings process should use as little paint as possible and fulfill the quality specifications given by the customer. Gloss and film thickness are important QC criteria for coatings. The micro-TRI-gloss M measures both, at the same position and in seconds. This saves time and is ideal for checks in the field only one instrument to carry.

- Simultaneous display 20°, 60°, 85° for high gloss to matte coatings
- Dual sensor Fe/NFe measures thickness on steel as well as on aluminum



Standards		
	Gloss	Thickness
ISO	2813, 7668	2178, 2360,
ASTM	D523	B499, D1400
DIN	67530	

2808

19

## micro-gloss S-Family

A matte finish is not only a new design trend but also can be a must for applications where no or low reflection is essential - such as car interior. Often, a variety of materials, from leather to plastics, is used and needs to be harmonized. Additionally, surface structures vary from large grains to fine stipples, usually with very low gloss. In order to guarantee a uniform look among the various parts, very tight tolerances are specified.

Only testing instruments with excellent precision will be able to objectively control production. The new micro-gloss S family offers improved performance for 60° gloss in the critical low gloss range (0-20 GU). This excellent accuracy can be guaranteed due to our patented calibration procedure during the production of the glossmeters.



Technica	I Specifica	tions
Moscurom	ont range	0 20 0

Measurement range	0 - 20 GU	20 - 100 GU	100 - 2000 GU
Repeatability	± 0.1 GU	± 0.2 GU	± 0.2 %
Reproducibility	± 0.2 GU	± 0.5 GU	± 0.5 %

1.0			inter-instr	ument Agre	eement		
			Medium Gib	es Standard (	68.7 GU		
0,5							-
0.0	10000	-	a statement	-	a state		yn.
0,0 0		50	100	150	200	250	30
0,5							-

Excellent inter-instrument agreement



Please note additional information of this application on page 30

## micro-gloss XS

#### **Small port for small parts**

Today, many products not only consist of different parts, but are composed of parts with similar surface appearance. An appealing design is important for the success of products like smart phones, computers or home electronics. Often small parts are integrated in a large part or connect parts such as frames, buttons or decorative trim pieces. Their size and design make it difficult to evaluate with a classical gloss meter.

The micro-gloss XS is a  $60^{\circ}$  gloss meter with a small measuring area of 2x4 mm, an ideal solution to measure small parts and assure that they fit with the large components.

An additional version, micro-gloss 60° XS-S, is available for measuring very matte surfaces with increased technical performance.





### **Gloss Measurement for Specific Applications**

Specific materials require specific measuring angles: Ceramic materials, plastic films and solid plastics, paper and paperboard either measure specular gloss at the standard geometries 20°, 60°, 85° or at industry specific geometries 45° or 75°.



micro-gloss 45°: Specialized glossmeter for ceramics, plastics and plastic films.

### micro-gloss 45°

Plastic films and solid plastics, both opaque and transparent, are often measured at 45° angle for intermediate and low gloss levels. For films that transmit light, a matte black backing such as "Black scrub panel" cat. no. 5015 (see page 174), must be placed behind the sample. Erroneous measurements will occur without a suitable backing.

Standard test methods ask for readings on at least three portions of each specimen to get an indication of gloss uniformity. The statistic mode of the micro-gloss will show the average and range or standard deviation as a measure of sample uniformity.

Ceramics, porcelain enamels and other finishes use the 45° geometry and often provide a comparison of their resistance to acid, alkali, or other environmental factors by measurement of gloss loss.

Gloss loss, % = 100 x  $\frac{G_{initial} - G_{final}}{G_{initial}}$ 

In order to evaluate change of gloss it is essential to take multiple readings over the entire sample surface and evaluate the average to ensure representative results.

Standards					
ASTM	C346, D2457				
JIS	Z8741				

FILM	<b>A4</b>		LE 07 02/03
45°	value	<del>x</del> 1	ange
	61.7	60.5	1.2



Technical Specifications						
Geometry	Application	Measurement Range				
45°	Ceramic, Plastic, Plastic Films	0 - 180 GU				

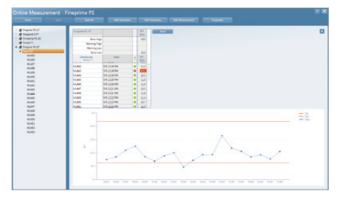
### **Gloss Measurement for Specific Applications**

## micro-gloss 75°

Especially coated paper, but also a variety of uncoated papers request gloss control. The 75° geometry is suitable for most ink films on paper and paperboard. Color differences have a negligible influence on measured gloss. For example, a white surface will measure less than one gloss unit higher than an otherwise identical black surface.

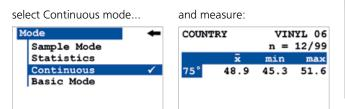
Very high gloss papers (lacquered, highly varnished or waxed) should use a 20° measurement geometry. As defined in the TAPPI standard for batch QC at least ten test specimens free from folds or wrinkles or other imperfections are to be checked. The smartlab Gloss software is ideal to document and communicate the measurement results. Its project management can be used to record the quality of one material over time and send the data either by PDF or Excel to all involved parties.





Another typical material to be tested for specular gloss using the 75° geometry is vinyl siding made principally from rigid PVC and is used to clad exterior walls of buildings.

In order to evaluate the uniformity over large areas, the "Continuous mode" of the micro-gloss will display the gloss values in a predefined measurement interval while moving the instrument over the surface.



Standards	
ASTM	D2457, D3679
ASTM	Z8741
ТАРРІ	T480



micro-gloss 75°: Specialized glossmeter for paper, paperboard and structured plastic e.g. vinyl siding.

Technical Spe	cifications	
Geometry	Application	Measurement Range
75°	Paper, Vinyl Siding	0 - 140 GU

### smart-chart

New!

### The smart way to communicate





### smart-lab Gloss

- Measure your products offline or online and transfer the results to smart-lab Gloss. Immediately, you will get a professional QC-report, including data table and graph.
- Setup your product specifications in the Standard Management module, with Pass - Warning - Fail limits for display in your QC-reports.
- Manage your lab work in projects to show production process stability using trend reports.

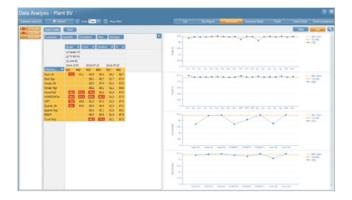


### smart-process Gloss

- Ideal for products with multiple measurement locations.
- Setup Organizers for menu guided test sequences and clear sample identification.
- Efficient QC analysis for process control with a high sampling rate. The data are saved in a SQL database which allows handling of large data sets over a long time period.
- Flexible data analysis based on defined identification parameters for a certain time range. Monitor your process stability with scorecards, trend reports and SPC charts (box plot).









Please refer to section Preventive Maintenance. In compliance with:

Standa	irds
ISO	2813, 7668
ASTM	D 523, D 2457
DIN	67530
JIS	Z 8741

Ordering	Information
Cat. No.	Description
4560	micro-gloss 20°
4561	micro-gloss 60°
4562	micro-gloss 85°
4563	micro-TRI-gloss
4564	micro-TRI-gloss M
4565	micro-gloss 60° S
4566	micro-TRI-gloss S
4567	micro-gloss 45°
4568	micro-gloss 75°
4569	micro-gloss 60° XS
4570	micro-gloss 60° XS-S

#### Comes complete with:

Glossmeter Holder with integrated calibration tile Traceable certificate USB-cable, Battery Operating manual Carrying case Software for download: smart-lab Gloss or smart-process Gloss with 2 licenses Note: After software download both software packages can be used for 30 day free trial. Thereafter, the user needs to decide and register for one software package. Extended Warranty: see pages about Technical Service

#### System Requirements:

Operating system: Windows® 7 SP1 or 8.1 Microsoft® . NET Framework 4 Hardware: Core 2 Duo, 2.2 GHz, i7 recommended or equivalent Memory: 4 GB RAM, 8 GB recommended Hard-disc capacity: min. 300 MB Monitor resolution: 1280 x 1024 pixel or higher Interface: free USB-port

Geometry	Application	Measuring Area
20°	high gloss	10 x 10 mm (0.4 x 0.4 in)
60°	semi gloss	9 x 15 mm (0.35 x 0.6 in)
85°	low gloss	5 x 38 mm (0.2 x 1.5 in)
20°, 60°, 85°	universal	see single angle
20°, 60°, 85°	universal	see single angle
60°	semi gloss	9 x 15 mm (0.35 x 0.6 in)
20°, 60°, 85°	universal	see single angle
45°	Ceramic, Plastic, Film	9 x 13 mm (0.35 x 0.5 in)
75°	Paper, Vinyl Siding	7 x 24 mm (0.3 x 0.95 in)
60°	semi gloss	2 x 4 mm (0.08 x 0.16 in)
60°	semi gloss	2 x 4 mm (0.08 x 0.16 in)
Measurement range <sup>1</sup>	0 - 100 GU	100 - 2000 GU
Repeatability <sup>2</sup>	± 0.2 GU	± 0.2 %
Reproducibility <sup>2</sup>	± 0.5 GU	± 0.5 %
Spectral sensitivity	CIE standard observer fo	r illuminant CIE-C
Measuring time	0.5 seconds / geometry	
Thickness:		
Substrate	Fe: magnetic, NFe: non-r	nagnetic
Measurement Range	0 - 500 Mm (0 - 20 mils)	
Accuracy	± (1.5 Mm +2% of meas	ured value)
Memory	999 readings with date a	and time
Interface	USB	
Power supply	one 1.5V AA Alkaline Bat	ttery 4,000 readings
	or via USB-port	
Dimensions	155 x 73 x 48 mm (6.1 x	2.9 x 1.9 in)
Weight	0.4 kg (0.9 lbs)	
Operating temperature	15 - 40 °C (60 - 104 °F)	
Relative humidity	up to 85 %, non-conden	sina

 $^{\rm 1}$  for 45° and 75° glossmeters see previous pages

<sup>2</sup> for S-Type glossmeters see previous page

Orderin	g Information
Cat. No.	Description
4405	USB-Cable micro-gloss family
4866	Software smart-lab Gloss
4867	Software smart-process Gloss

**Note:** smart-chart license fee for more than two installations is quantity dependent. Please contact your local BYK-Gardner representative.

#### Accessories

For data transfer from the glossme	eter to a PC, USB-A
Software for professional analysis	and documentation in the laboratory
Process QC Software for analysis of	of multi-component products
Export / Import	Standards (.xml format)
	Organizer (.xml format)
Languages	English, German, French, Italian,
	Spanish, Chinese, Japanese